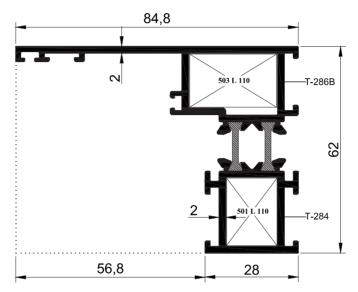
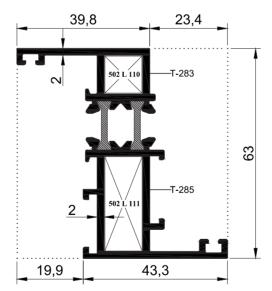
SYSTEM PROFILES



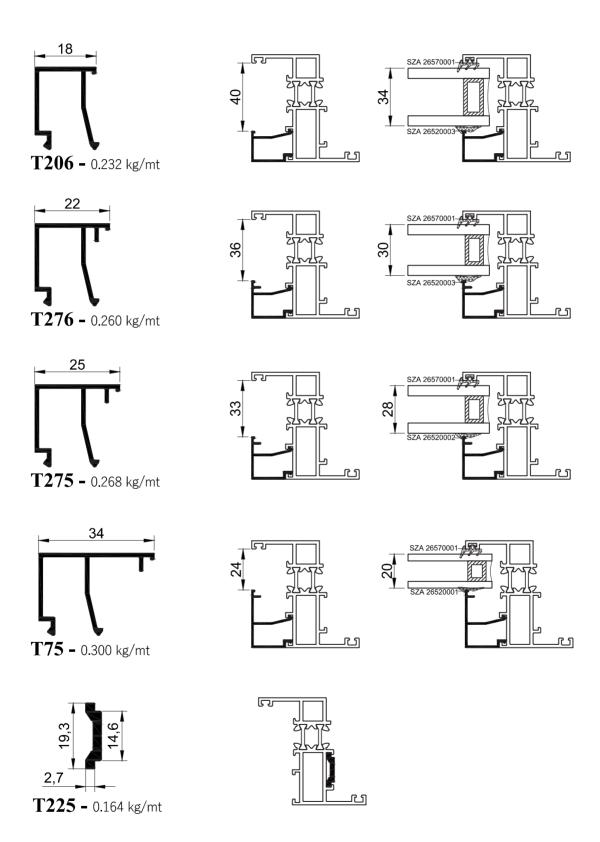
 $TW62\ J\ 02\ -\ 1.810\ kg/mt$



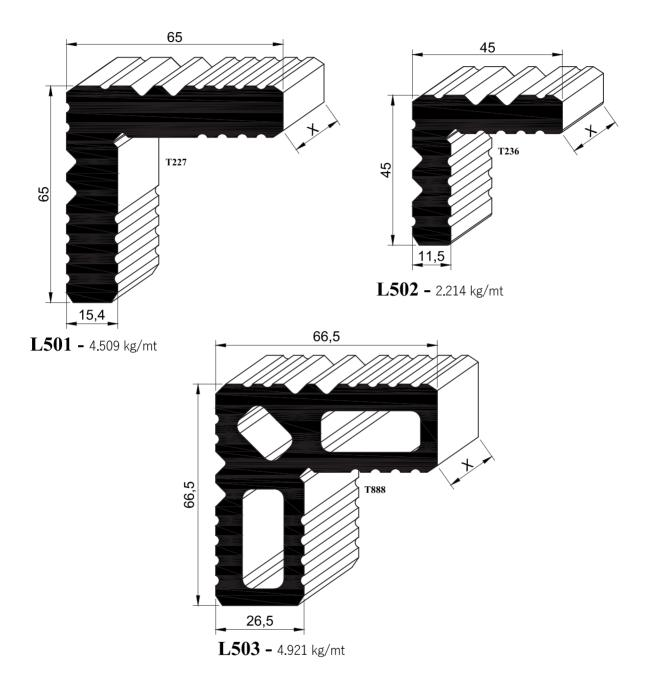
 $TW62 \ Z \ 02 \ - \ 1.490 \ kg/mt$

Profile Code	Corner PR Code	DIMENSION MEAS - MM	Accessory Code
TW62 J 02	L 503	16,3	503 L 110
	L 501	20,5	501 L 110
TW62 Z 02	L 502	11,5	502 L 110
	L 502	28.5	502 L 111

GLAZING BEAD PROFILES



CONNECTION PROFILES



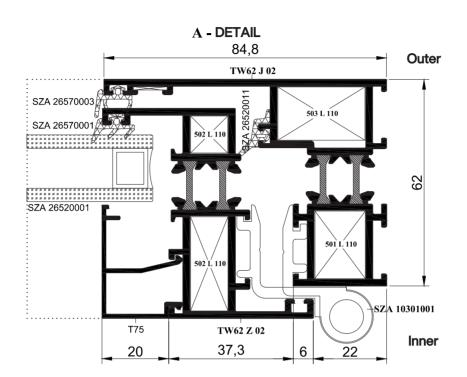
Profile Code	Corner PR. Code	CUTTING MEAS.mm	Accessory Code
TW62 J 02	L 503	16,3	501 L 110
	L 501	20,5	501 L 110
TW62 Z 02	L 502	11,5	502 L 110
	L 502	28,5	502 L 111

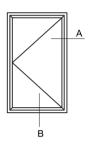
TW62 SERIES ————

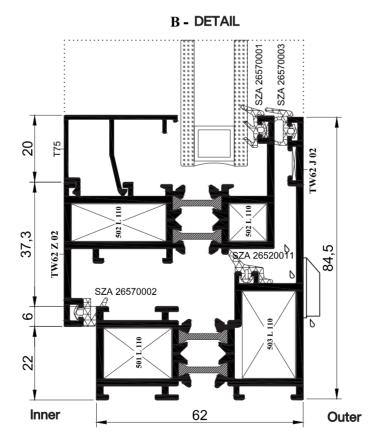
SYSTEM ACCESSORIES

Drawing	Code	Place Of Application
	SZ Heat Hinge SZA 10301001	
	Axial Handle SZA 09108001	
	Adjusted Counter SZA 52012001	
	Rod Pin SZA 16007010	
	SZ-N1 Outer Glass Gasket SZA 26570001	
	SZ-N2 Wing Gasket SZA 26570002	
	Inner Glass Gasket SZA 26520001- 1 mm SZA 26520002- 2 mm SZA 26520003- 3 mm SZA 26520004- 4 mm SZA 26520005- 5 mm SZA 26520006- 6 mm	
	SZ-N3 Case Gasket	
	SZ-N11 Central Gasket SZA 26570011	
	Drain Cover SZA 16009001	

System Installation Details







System Installation Details

